

# **SPILLO 1 ROD SURFACE**

D42034-
---------

base number

Color Finish
Temperature Options

1.To build a product code in our configurator select the specify button on the base model # product page

2. To build a manual product code on this datasheet choose from the options listed below in blue font and add the suffix to the base model #

### GENERAL

Series: Spillo	
Subseries: Spillo 1 Rod	
Brand: Icone	
Division: Design	
Mounting Type: Surface	
Mounting Location: Wall	
Subcategory: Ambient	

Mounting Type: Surface
Mounting Location: Wall
Subcategory: Ambient
PHYSICAL
Shape: Rectangle
Width (mm): 32
Width (in): 1 1/4
Height (mm): 500
Height (in): 19 11/16
Extension (mm): 460
Extension (in): 18 ½
Light Distribution: Direct / Indirect
Fixture Finish: WHI / WHC / BLK / BGD
Fixture Material: Brass
ELECTRICAL

ELECTRICAL  Lamp Type: LED  Total Output Wattage (W): 4.8  Dimming: Non-Dimmable  Driver Included: Yes  Driver Location: Integrated  Driver Type: Constant Voltage - 120Vac  Driver Class: Class 2  Input Voltage (V): Universal  Output Voltage (V): 12  Upon Request: (Not included - see components) Remote: 0-10Vdc dimming	rixture Material: Drass
Total Output Wattage (W): 4.8  Dimming: Non-Dimmable  Driver Included: Yes  Driver Location: Integrated  Driver Type: Constant Voltage - 120Vac  Driver Class: Class 2  Input Voltage (V): Universal  Output Voltage (V): 12  Upon Request: (Not included - see components) Remote: 0-10Vdc	ELECTRICAL
Dimming: Non-Dimmable Driver Included: Yes Driver Location: Integrated Driver Type: Constant Voltage - 120Vac Driver Class: Class 2 Input Voltage (V): Universal Output Voltage (V): 12 Upon Request: (Not included - see components) Remote: 0-10Vdc	Lamp Type: LED
Driver Included: Yes  Driver Location: Integrated  Driver Type: Constant Voltage - 120Vac  Driver Class: Class 2  Input Voltage (V): Universal  Output Voltage (V): 12  Upon Request: (Not included - see components) Remote: 0-10Vdc	Total Output Wattage (W): 4.8
Driver Location: Integrated Driver Type: Constant Voltage - 120Vac Driver Class: Class 2 Input Voltage (V): Universal Output Voltage (V): 12 Upon Request: (Not included - see components) Remote: 0-10Vdc	Dimming: Non-Dimmable
Driver Type: Constant Voltage - 120Vac  Driver Class: Class 2  Input Voltage (V): Universal  Output Voltage (V): 12  Upon Request: (Not included - see components) Remote: 0-10Vdc	Driver Included: Yes
Driver Class: Class 2 Input Voltage (V): Universal Output Voltage (V): 12 Upon Request: (Not included - see components) Remote: 0-10Vdc	Driver Location: Integrated
Input Voltage (V): Universal Output Voltage (V): 12 Upon Request: (Not included - see components) Remote: 0-10Vdc	Driver Type: Constant Voltage - 120Vac
Output Voltage (V): 12 Upon Request: (Not included - see components) Remote: 0-10Vdc	Driver Class: Class 2
Upon Request: (Not included - see components) Remote: 0-10Vdc	Input Voltage (V): Universal
	Output Voltage (V): 12

### LED

Color Temperature (°K): 2700 / 3000	
Nominal Lumen (lm): 440	
CRI: >90 CRI	
Lamp Life (hrs): 50000	

### OPTICAL

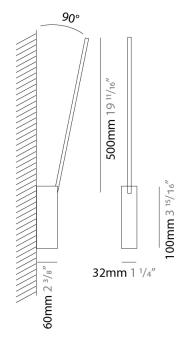
Adjustability: Tilt 90°

### RATINGS AND CERTIFICATIONS

Certified By: Certified for North American Standards
IP rating: IP20

PROJECT			
TYPE			
SPECIFIER			
QUANTITY			
DATE			









# **SPILLO 1 ROD SURFACE**

D42034-

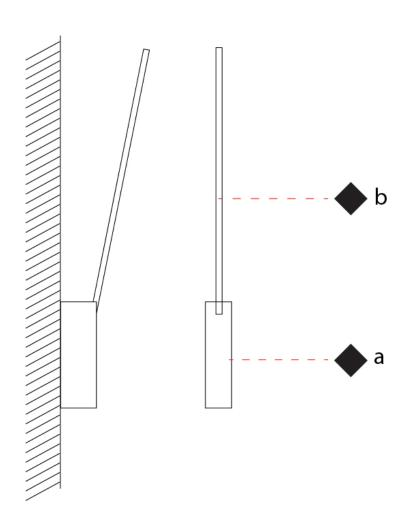
PROJECT

TYPE

SPECIFIER

QUANTITY

DATE







### **SPILLO 2 ROD SURFACE**

### D42055-

base number

Color Finish
Temperature Options

1.To build a product code in our configurator select the specify button on the base model # product page

2. To build a manual product code on this datasheet choose from the options listed below in blue font and add the suffix to the base model #

#### GENERAL

Series: Spillo
Subseries: Spillo 2 Rod
Brand: Icone
Division: Design
Mounting Type: Surface
Mounting Location: Wall
Subcategory: Ambient

Mounting Type: Surface

Mounting Location: Wall

Subcategory: Ambient

PHYSICAL

Shape: Rectangle

Width (mm): 32

Width (in): 1 ½

Height (mm): 720

Height (in): 28 ¾

Extension (mm): 460

Extension (in): 18 ½

Light Distribution: Direct / Indirect

Fixture Finish: WHI / WHC / BLK / BGD

Fixture Material: Brass

ELECTRICAL

ELECTRICAL
Lamp Type: LED
Total Output Wattage (W): 7.44
Dimming: 0-10V Dimming
Driver Included: Yes
Driver Location: Integrated
Driver Type: Constant Voltage - 120Vac
Driver Class: Class 2
Input Voltage (V): 120 - 277
Output Voltage (V): 12
Upon Request: (Not included - see components) Remote: 0-10Vdc
dimming / Non-dimming 120/277Vac

#### LED

Color Temperature (°K): 2700 / 3000

Nominal Lumen (lm): 660 CRI: >90 CRI

#### OPTICAL

Adjustability: Tilt 90°

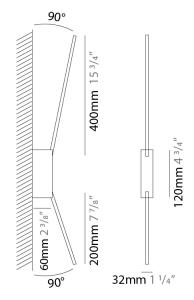
#### **RATINGS AND CERTIFICATIONS**

Certified By: Certified for North American Standards

IP rating: IP20

PROJECT		
TYPE		
SPECIFIER		
QUANTITY		
DATE		





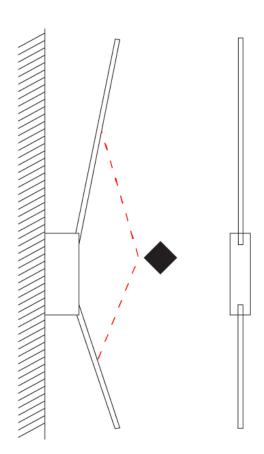




# **SPILLO 2 ROD SURFACE**

D42055-

PROJECT	
ГҮРЕ	_
SPECIFIER	_
QUANTITY	_
DATE	_








## **SPILLO**

PROJECT
ТУРЕ
SPECIFIER
QUANTITY
DATE

#### **Fixture Finish**

White - WHI







**Digital:** Not all screens are calibrated the same, and therefore, colors will appear differently between screens. **Physical:** When texture is involved, there will be variations in color, character and tone within a product series and between product families.





# **SPILLO**

PI	DJECT	
T	PE	
SF	CIFIER	
Q	ANTITY	
D	TE	

# **LEGEND**

T	Mary D		a 878		special LED (upon request) PGP_PGPW_tupable
<u>↓</u>	floor-mounted	Á	pivotable	⊛	special LED (upon request) RGB, RGBW, tunable, gold+, meat+, art+, fashion+
7	wall and ceiling: recessed and surface mounted	S	rotating	0	warm dim / natural dimming LED
$\uparrow$	ceiling-mounted and wall-mounted	Œ	illuminate tilted	0	rechargeable battery powered
$\rightarrow$	wall-mounted	I	color of suspension cable	THESE	fixture with natural vivid LED (upon request)
Y	omni-directional light distribution	<b></b>	length of suspension cable	CRI	color rendering index
À	direct light distribution		reflector degree selection	<b>(K)</b>	color temperature
X	direct/indirect light distribution	s s	super spot	ĹM	lumen (luminous flux)
Y	indirect light distribution	*	lens	₩ <u></u>	efficacy (lumens per watt)
	asymmetric light distribution	8	lens pack	UGR	Unified Glare Rating (UGR) range from 5-40
Ā	aura light distribution	0	shine ring	*	marine grade (AISI 316 stainless steel)
R	round wall or ceiling cut-out	0	integrated shine ring with diffuser	3	walk on
$\Box$	square wall or ceiling cut-out		free individual colors 01-29	<b>②</b>	drive on
d C	the supplied jig specifies the cutout dimensions	<u>-</u>	individual colors: 00 (free of charge), 01-25 (extra charge)	DSC	Dark Sky Compliance
<b>□</b> • <sub>*</sub> +	minimum distance (meters) lamp - object	<b>♦</b>	luminaire part to be colored (F1)	Ġ	Americans with Disabilities Act (less than 4" off the wall located between 27"-84" from floor)
$\hat{\perp}$	recessed depth		luminaire part to be colored (F2)		lamp protected against explosion
<u></u>	ceiling thickness in mm		luminaire part to be colored (F3)		blown glass using traditional methods by master glass blower
1	ceiling thickness selection		luminaire part to be colored (F4)	<b>♦</b> ®	acoustic material
	dimmable DP (phase), DV (0-10V), DD (dali), DS (step-dim)		luminaire part to be colored (F5)		protection class I, protection insulation
<b>₩</b>	included or excluded LED driver/transformer/ control gear	•	color of 3-circuit adaptor		protection class II, protection insulation
8	separately switchable	$\odot$	indirect diffuser	. <b>(1)</b>	ETL Certified to UL and CSA Standards
<b>9</b>	sensor	0	direct diffuser	։ (Մ) ու	UL Certified to UL and CSA Standards
	remote control	(1)	ball-proof (upon request)	<b>(II</b> )	CSA Certified to UL and CSA Standards
9	available upon request	0	accessory	<b>(Z</b> )	Certified for North American Standards

## **IP RATING**

IP20	protected against ingress of solid bodies greater than 12.5mm (finger)
IP33	protected against ingress of solid bodies greater than 2.5mm protected against sprays of water up to 60 degrees from the vertical (rain)
IP40	protected against ingress of solid bodies greater than 1mm (wire) no protection against the ingress of moisture
[P43]	protected against ingress of solid bodies greater than 1mm (wire) protected against sprays of water up to 60 degrees from the vertical (rain)
[P44]	protected against ingress of solid bodies greater than 1mm (wire) protected against water splashed from all directions
IP54	protected against limited ingress of dust (wet rooms/covered outdoor areas) protected against water splashed from all directions
IP65	protected against ingress of dust protected against jets of water
IP66	protected against ingress of dust protected against powerful jets of water or heavy seas
IP67	protected against ingress of dust protected against immersion of water between 15cm - 1m for 30 minutes
IP68	protected against ingress of dust protected against immersion of water under pressure for long periods

### **IK RATING**

above the surface)

IK02	protected against 0.2 joules impact (equivalent to 0.25kg mass dropped from 80mm above the surface)
ІКОЗ	protected against 0.35 joules impact (equivalent to 0.25kg mass dropped from 140mm above the surface)
IK04	protected against 0.5 joules impact (equivalent to 0.25kg mass dropped from 200mm above the surface)
IK05	protected against 0.7 joules impact (equivalent to 0.25kg mass dropped from 280mm above the surface)
IK06	protected against 1 joules impact (equivalent to 0.25kg mass dropped from 400mm above the surface)
IK07	protected against 2 joules impact (equivalent to 0.5kg mass dropped from 400mm above the surface) $$
IK08	protected against 5 joules impact (equivalent to 1.7kg mass dropped from 300mm above the surface)
IK09)	protected against 10 joules impact (equivalent to 5.0kg mass dropped from 200mm above the surface)

protected against 20 joules impact (equivalent to 5.0kg mass dropped from 400mm above the surface)

protected against 0.14 joules impact (equivalent to 0.25kg mass dropped from 56mm